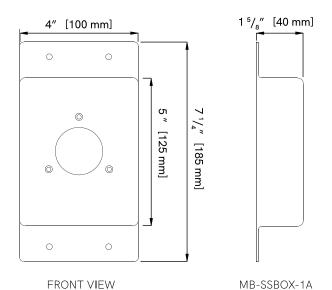
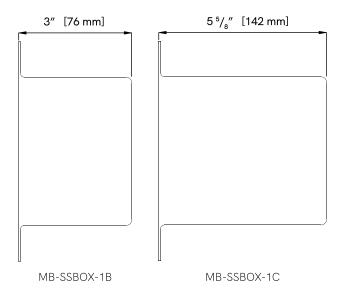
Stainless Steel Mounting Box - V1+

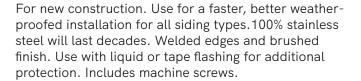












- Best for new construction
- Provides a flat, weatherproof mounting surface
- High-quality marine-grade stainless steel with welded seams and a matte brushed finish
- Available in 3 depths: 1.5", 3", 5.5"

Compatibility	Hydrant V1/V1+, Marine Deckwash, Universal Hydrant, RV City Water Inlet
In the box	Mounting Box, x5 M4.5 x 40mm counter sunk screws, x3 M4 x 25mm Phillips machine screws
Install Required	Yes
Model	V1+
Siding Rough-In Dimensions	4" x 5"
Material	Stainless Steel
Warranty	Limited Lifetime
SKU	MB-SSBOX-1A, MB-SSBOX-1B, MB-SSBOX-1C

Care & Maintenance

Gently clean with warm water and a mild liquid detergent to remove any dirt or debris. Do not use steel wool to clean stainless steel.



Still have questions?

Stainless Steel Mounting Box - V1+

Installation



1) Secure mounting box to sheathing.



2) Use flange clearance holes to attach to sheathing. Ensure the box is installed level. Flange may be covered with liquid or tape flashing for weatherproofing. Install flange under rainscreen and siding layers. Flange should not be visible when complete.



3) Attach hydrant to the mounting box with included machine screws.



4) Install siding.

